USER GUIDE

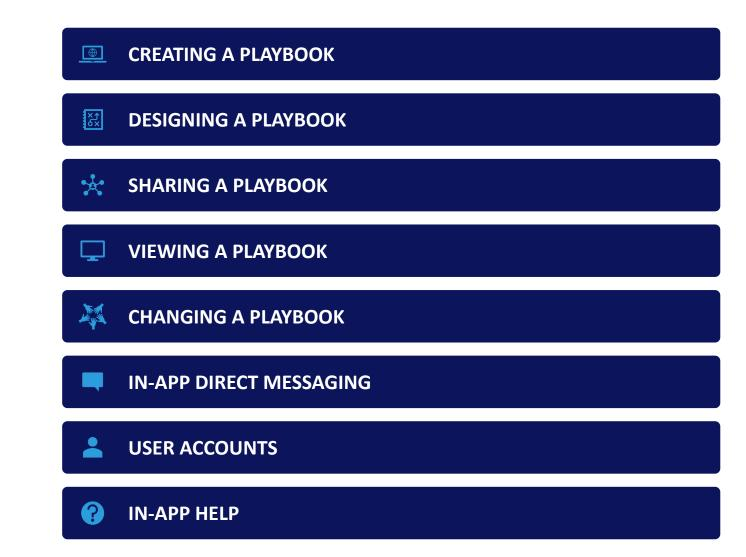
Parallel



TABLE OF CONTENTS

Parallel is a procedure management system that gives enterprises control of their procedures to maximize outcomes.

This document details Parallel's capabilities & functionality.





CREATING A PLAYBOOK

A Parallel Playbook is a private website where your team can share & view procedures as well as communicate.





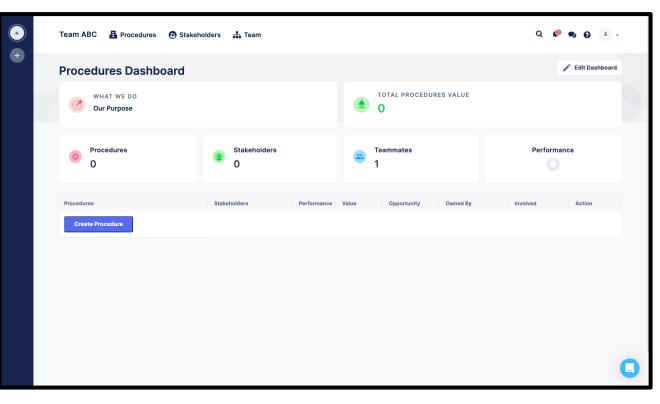
YOUR NEW PLAYBOOK

Contains:

ZERO PROCEDURES

ZERO STAKEHOLDERS

1 TEAM MEMBER




NEW PLAYBOOK



YOUR TEAM'S NEW PLAYBOOK

The dark blue bar on the left is your playbook manager.

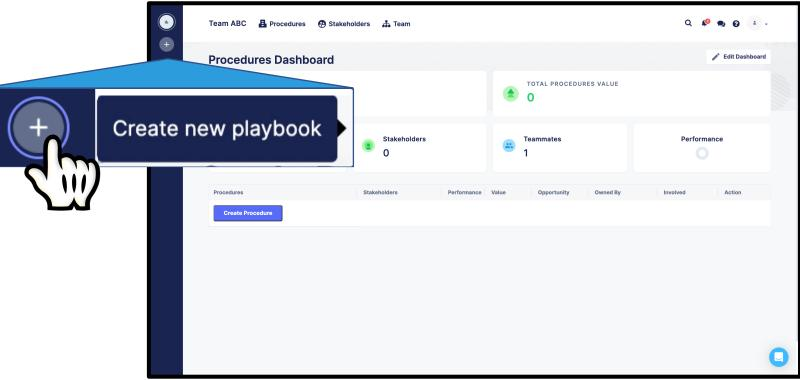
Rolling over the top circle reveals your playbook's name & purpose and provides a link to add your team's name and logo.





CREATING MORE PLAYBOOKS

Clicking the circle with the + creates new playbooks.



NEW PLAYBOOK





Parallel helps leaders share procedures, edit procedures & communicate change in a single motion.





CREATING **PROCEDURES**

On the **Procedures Dashboard**, users can create a procedure and have the **option** to catalog the procedure by:

THE STAKEHOLDER BEING SERVED

Procedures

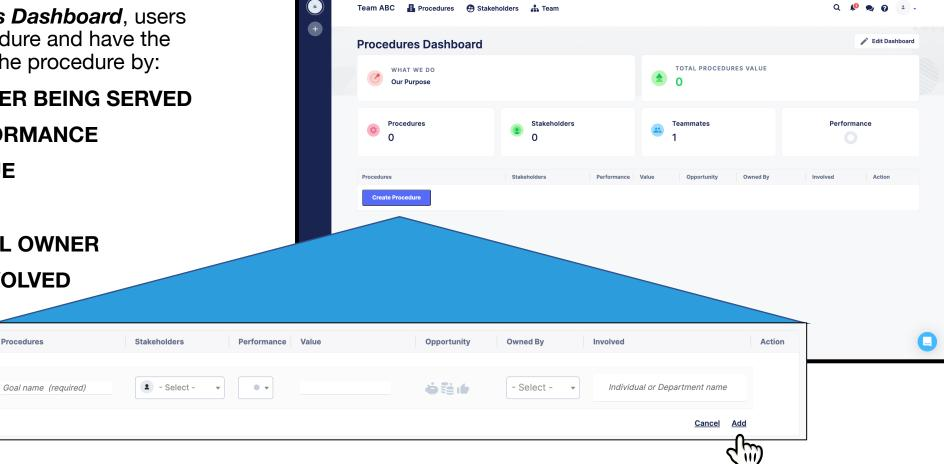
CURRENT PERFORMANCE

MONETARY VALUE

OPPORTUNITY

TEAM/INDIVIDUAL OWNER

WHO ELSE IS INVOLVED

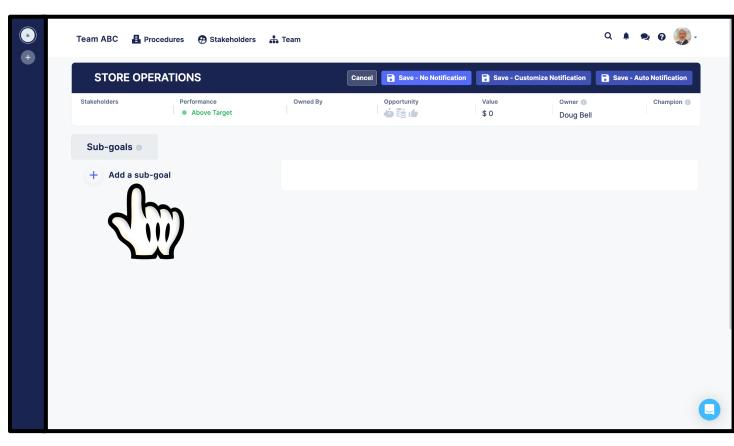




ADDING PROCEDURE SUB-GOALS

On a **Procedure's page**, users can add procedure sub-goals that would need to be achieved for overall procedure success:

BY CLICKING Add a sub-goal



THE 'STORE OPERATIONS' PROCEDURE



ADDING SUB-GOAL INFORMATION

After adding a sub-goal, users have the **option** to add sub-goal information:

SUB-GOAL TEAM OWNER

SUB-GOAL STATUS

SUB-GOAL OWNER

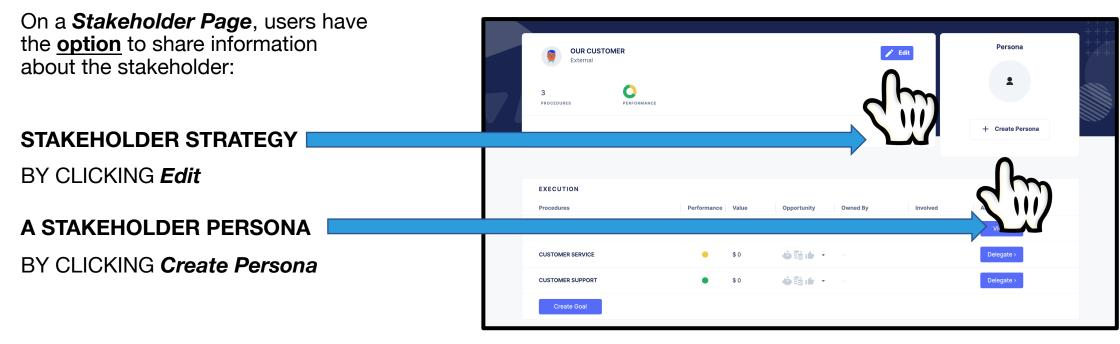
SUB-GOAL TEXT

SUB-GOAL MOMENTS OF TRUTH -

EPARTMENT OWNER	SUB-GOAL STATUS	OWNER	
+ Add Department	Not set yet >	+ Add Owner	
fo			
Type your title			
Type your text			
esources			
+ ADD			
oments of truth			
moment of truth is simply any inter	raction with the customer.		
Moment of truth	What to improve?	Opportunities	



ADDING STAKEHOLDER INFORMATION



A STAKEHOLDER PAGE





SHARING A PLAYBOOK

By inviting your team into your playbook, you can always keep everyone in-sync.





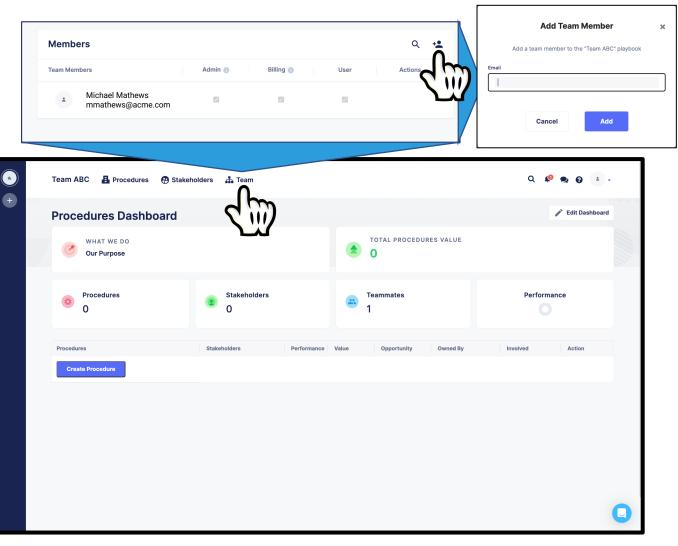
INVITING YOUR TEAM

Clicking on *Team* opens the *Team* page where new members can be added by:

CLICKING ON THE Add Member icon.

TYPING an email address.

CLICKING the **Add** button.





GRANTING PERMISSIONS

On the *Team* page, the following playbook permissions can be granted:

ADMIN

HAS FULL PLAYBOOK CONTROL. THEY CAN EDIT EVERYTHING, ADD/REMOVE USERS, AND MANAGE USER PERMISSIONS & ROLES.

BILLING

HAS FULL ACCESS TO BILLING. THEY CAN ADD AND UPDATE PAYMENT & SUBSCRIPTION TYPES. THEY ALSO HAVE ACCESS TO VIEW INVOICES AND SEE PAYMENT HISTORY.

Team Members	Admin 👔	Billing 🚯	User	Actions
		5	0001	Actions
Michael Mathews			V	
mmathews@acme.com	0	Ο		
	400	200		
	<u> </u>	<u> </u>		



ASSIGNING ROLES

For <u>each</u> procedure, leaders can be assigned roles:

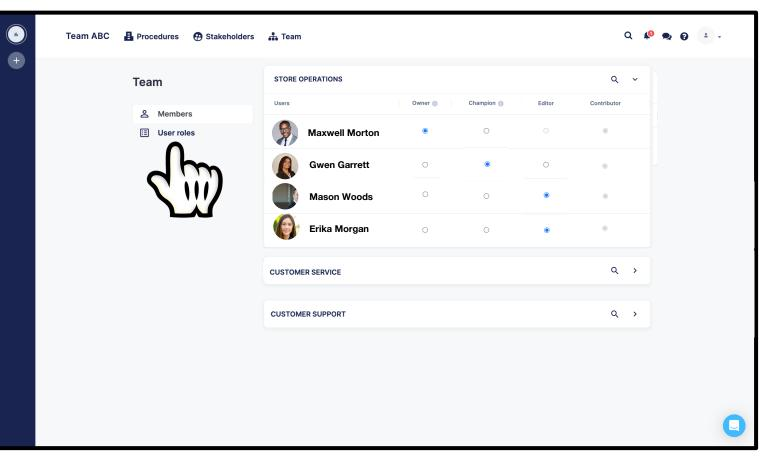
OWNERS & CHAMPIONS

WHO ARE RESPONSIBLE FOR THE SUCCESS OF THE PROCEDURE

AND

EDITORS

WHO CAN EDIT THE PROCEDURE



USER ROLES FOR THE 'STORE OPERATIONS' PROCEDURE



VIEWING A PLAYBOOK

Team Members can view their team's procedures by name, stakeholder, or search making them easy to find when they are needed.

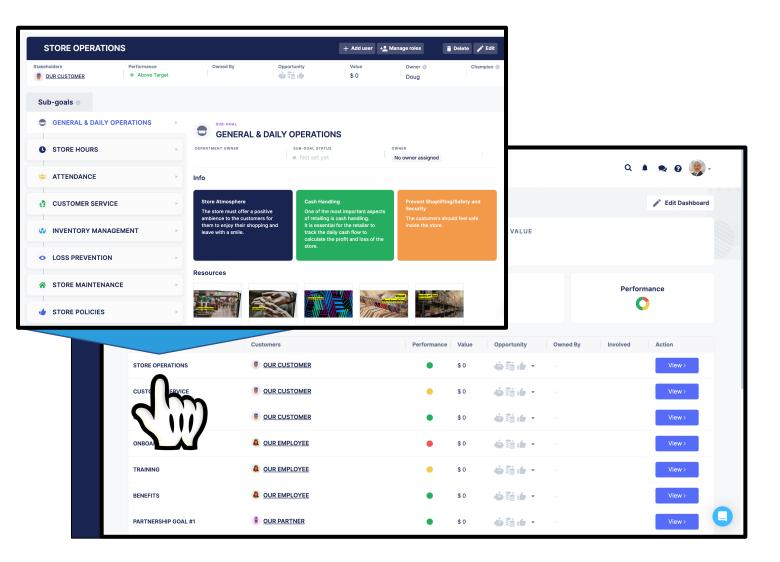




YOUR PROCEDURES DASHBOARD

Your *Procedures Dashboard* is your landing page when logging into Parallel.

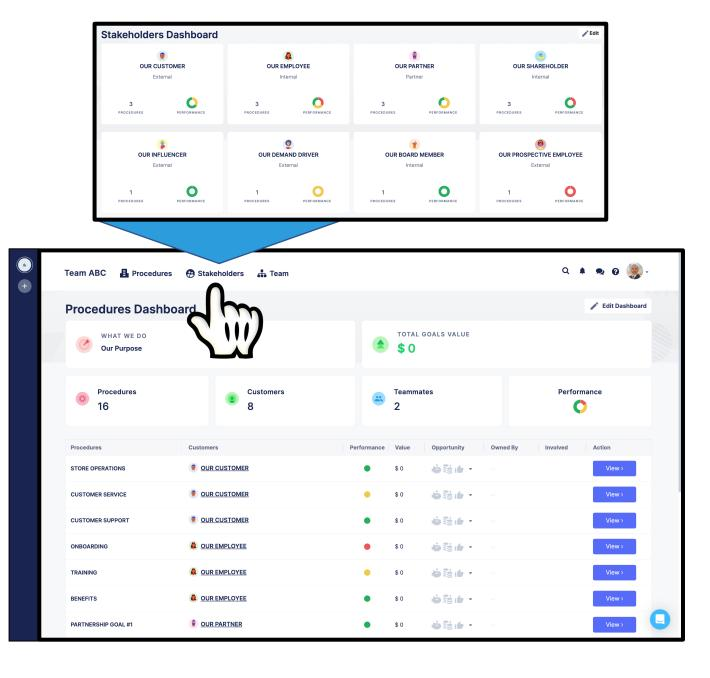
Clicking on any procedure on your *Procedures Dashboard* takes you to that procedure's page.





YOUR STAKEHOLDERS DASHBOARD

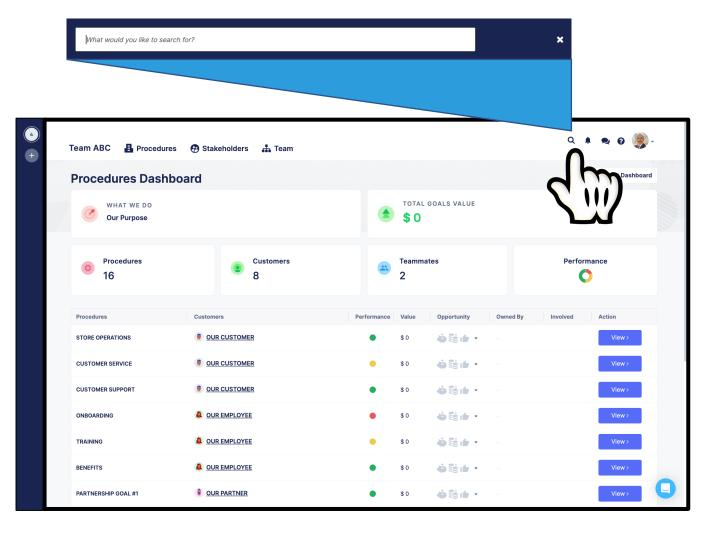
Clicking on **Stakeholders** opens your **Stakeholders Dashboard** where you can find & view the procedures you need by stakeholder.





SEARCH

Team members can search by procedure name or procedure sub-goal to find & view the information they need.

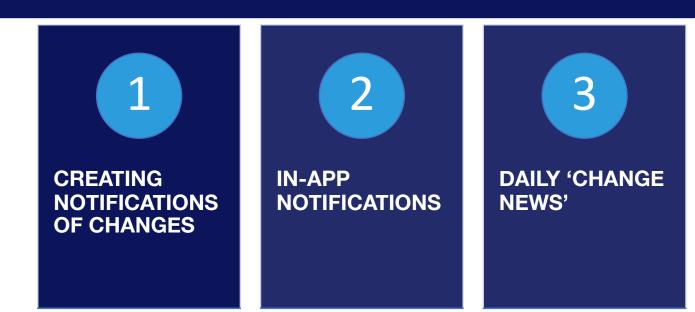






CHANGING A PLAYBOOK

Each user receives notifications of the procedure changes that are important & relevant to them in their roles making it incredibly easy to stay in-sync.





CREATING NOTIFICATIONS OF CHANGES

<u>As</u> they save changes to procedures or stakeholders, users have the <u>option</u> of:

NO NOTIFICATION

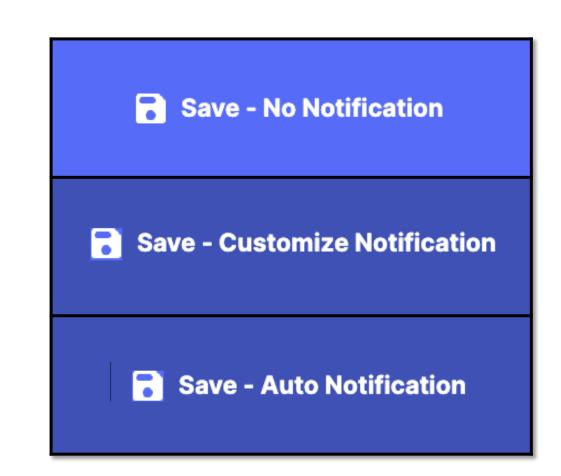
FOR CHANGES THAT DON'T REQUIRE COMMUNICATION

A CUSTOM NOTIFICATION

TELLING THE TEAM EXACTLY WHAT THEY NEED TO KNOW AND POINTING THEM TO THE CHANGE MADE

AN AUTO NOTIFICATION

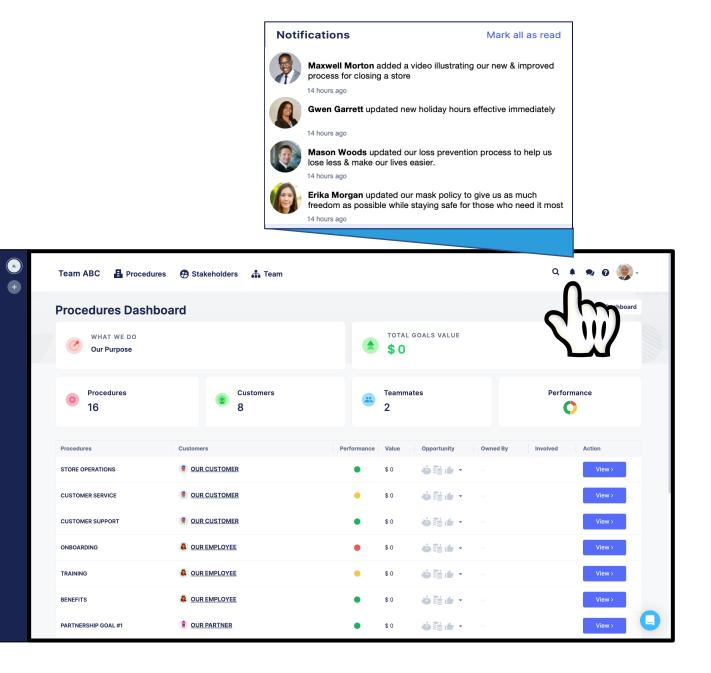
THE SYSTEM NOTIFIES THE TEAM AND POINTS THEM TO THE CHANGE MADE





IN-APP NOTIFICATIONS

When in Parallel, users receive notifications of changes as they are communicated in real time.





DAILY 'CHANGE NEWS'

Outside of Parallel. Users receive a daily **CHANGE NEWS** email with an aggregated list of change communications.

Each communication links to the detailed procedure change made in Parallel.



Parallel CHANGE NEWS Tuesday, December 06, 2022 Maxwell Morton added a video illustrating our new & improved process for closing a store 2 hours ago Gwen Garrett updated new holiday hours effective immediately 3 hours ago Mason Woods updated our loss prevention process to help us lose less & make our lives easier. 5 hours ago Erika Morgan updated our mask policy to give us as much freedom as possible while staying safe for those who need it most 9 hours ago



IN-APP DIRECT MESSAGING

Parallel users can message each other directly inside the app.


~	Our Team 🔒 Goals 🤁 Customers	🚓 Team					c	 ↓ ↓	•
•	Goals Dashboard								rd
	WHAT WE DO Our Purpose			total goa \$ 0	ALS VALUE			S.W	
	Coals 16 +16 this week	Customers 8 +8 this week	Cammates 2 +1 this week			Performance			
	Goals	Customers	Performance	Value	Opportunity	Owned By	Involved	Action	
	STORE OPERATIONS	OUR CUSTOMER	٠	\$0	⇔≋⊪ ••			View>	
	CUSTOMER SERVICE	OUR CUSTOMER	•	\$0	⇔≣:t •			Delegate >	
	CUSTOMER SUPPORT	OUR CUSTOMER	•	\$0	.			Delegate >	
	ONBOARDING	QUR EMPLOYEE	•	\$ 0	₩			Delegate >	
	TRAINING		•	\$0	.			Delegate >	
	BENEFITS		•	\$0	.			Delegate >	
	PARTNERSHIP GOAL #1	OUR PARTNER	•	\$ 0	.			Delegate >	
	PARTNERSHIP GOAL #2	OUR PARTNER	•	\$0	.			Delegate >	0
	PARTNERSHIP GOAL #3	OUR PARTNER	•	\$0	è≋it •	-		Delegate >	y

New Message





Parallel users can manage their accounts with ease.

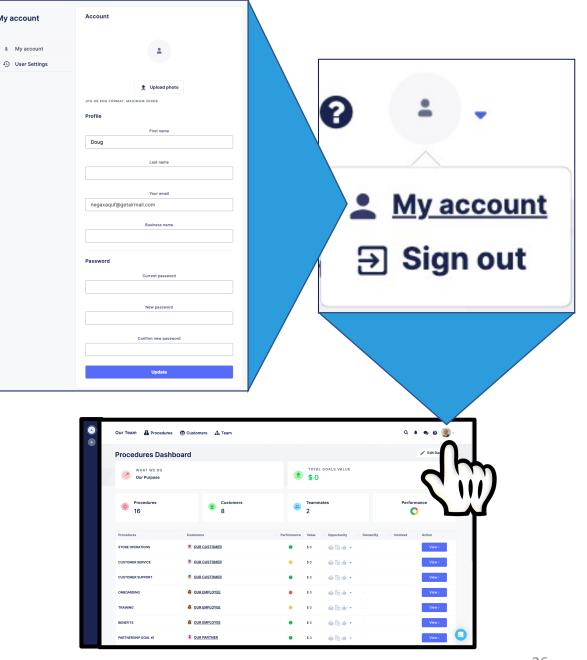






PROFILE & PASSWORD

Change your profile or update your password by clicking on the personal icon in the top right corner and then by clicking My account.



My account

My account

USER SETTINGS

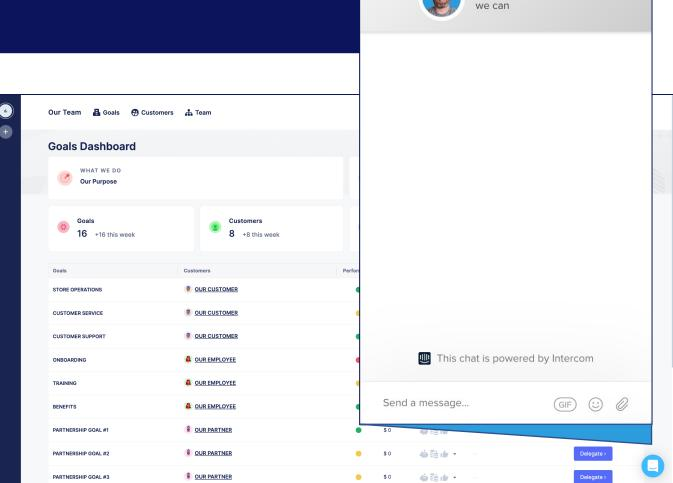
Update your time zone & schedule the delivery of your daily CHANGE NEWS email by clicking on **User Settings** from the **My account** screen.

		Settings				
		Settings				
		Timezone				
My account		(GMT+0:00) Europe/London (Greenwich Mean Time)	\sim			
1 My account		Change News (Email sent daily with what's new)				
User Settings		Enabled	~			
d m		Change News Delivery Time				
		5:00 AM				
		Update				
negaxaqu	ıf@getairma					
	Business name					
Password						
	Current password	4				
	New password					
	Confirm new passwor	ord				
	Heater					
	Update					





Users have direct access to the Parallel Team by clicking the the bright blue button that always appears in the bottom right corner of the screen.



Parallel

big goals quickly!

We help teams work in parallel to achieve

We'll reply as soon as

<

